SPEAKMAN[®] S-8700-CA-E S-8701-CA-E S-8710-CA-E S-8711-CA-E S-8720-CA-E S-8721-CA-E

Sensorflo® Battery Powered Lavatory Faucet

MODELS:

- □ S-8700-CA-E: Single basin low profile faucet.
- □ S-8701-CA-E: Single basin low profile faucet, under counter mechanical mixer with built-in backflow check valves.
- □ S-8710-CA-E: Low profile faucet with 4 in. deck plate.
- □ S-8711-CA-E: Low profile faucet with 4 in. deck plate, under counter mechanical mixer with built-in backflow check valves.
- □ S-8720-CA-E: Low profile faucet with 8 in. deck plate.
- □ S-8721-CA-E: Low profile faucet with 8 in. deck plate, under counter mechanical mixer with built-in backflow check valves.

FEATURES:

- Solenoid with built-in filter.
- Two 3-volt DC lithium batteries with waterproof connectors housed above-counter in spout.
- Spout consists of all metal chassis and removable cover.
- Low battery warning light.
- Vandal-resistant 60-second time out feature.
- Lead-free construction
- Water conserving vandal-resistant flow control reduces flow to 0.5 gpm (1.89 L/min).
- NOTE: Stainless steel flexible supply hoses, 3/8 in. compression, to supply stops not included, see add-ons below.

COMPLIANCE:

- ASME A112.18.1/CSA B125.1 certified
- NSF 61 certified
- NSF 372 certified

FINISH:



ADD-ONS:

• 0.5 gpm Boca spray outlet &	
1.5 gpm laminar flow outlet kit	🗅 A-BOLF
• Two (2) stainless steel flexible supply	
hoses to supply stops	🗅 A-HS
 Tee with integral check valves 	A-TEE
• Under counter thermostatic mixing valve	
(S-8700, S-8710, & S-8720 only)	D A-TMV
 Vandal-resistant screws for removable 	
cover and custom wrench	A-VRS
 1.2 gpm laminar flow outlet 	A-ELF
• 1.2 gpm aerator	🛛 A-EA12
 One (1) stainless steel flexible supply 	
hose to supply stop	A-HTS

WARRANTY:

• 5 Year Limited

Architect/Engineer	Approval	Space:
--------------------	----------	--------



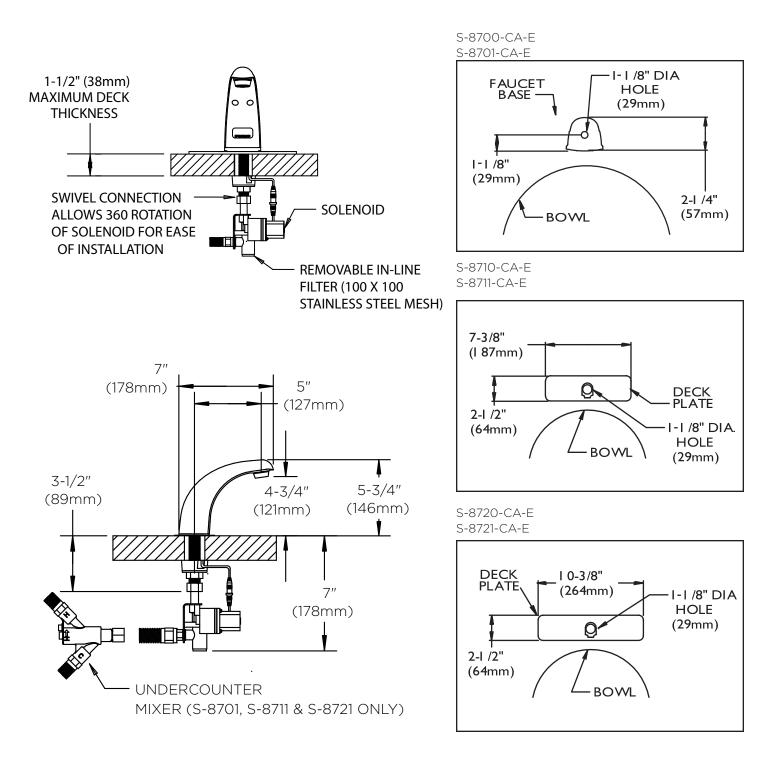






SPEAKMAN[®]

DIMENSIONS: NOTE: 1. All dimensions are in inches (millimeters) unless otherwise specified and are subject to change without notice. 2. Inlet is 3/8" compression with male threads. Position faucet as close to the edge of the sink as possible.



SPEAKMAN 400 ANCHOR MILL ROAD NEW CASTLE, DE 19720 P: 800-537-2107 F: 800-977-2747 W: WWW.SPEAKMAN.COM R: OCTOBER 2017

SPEAKMAN[®] S-8712-CA-E S-8722-CA-E

Sensorflo® Battery Powered Lavatory Faucet

MODELS:

S-8712-CA-E: Low profile faucet with 4 in. deck plate.
 S-8722-CA-E: Low profile faucet with 8 in. deck plate.

FEATURES:

- Above counter hot/cold mixer with built-in check valves and adjustable temperature limit stop.
- Solenoid with built-in filter.
- Includes hose needed to make mixer connection.
- Two 3-volt DC lithium batteries with waterproof connectors housed above-counter in spout.
- Spout consists of all metal chassis and removable cover.
- Low battery warning light.
- Vandal-resistant 60-second time out feature.
- Lead-free construction.
- Water conserving vandal-resistant flow control reduces flow to 0.5 gpm (1.89 L/min).
- NOTE: Stainless steel flexible supply hoses, 3/8 in. compression, to supply stops not included, see add-ons below.

COMPLIANCE:

- ASME A112.18.1/CSA B125.1 certified
- NSF 61 certified
- NSF 372 certified

FINISH:



ADD-ONS:

• 0.5 gpm Boca spray outlet &	
1.5 gpm laminar flow outlet kit	🗅 A-BOLF
• Two (2) stainless steel flexible supply	
hoses to supply stops	🗅 A-HS
 Tee with integral check valves 	A-TEE
• Under counter thermostatic mixing valve	
(S-8700, S-8710, & S-8720 only)	A-TMV
 Vandal-resistant screws for removable 	
cover and custom wrench	🗅 A-VRS
 1.2 gpm laminar flow outlet 	A-ELF
• 1.2 gpm aerator	A-EA12

WARRANTY:

• 5 Year Limited



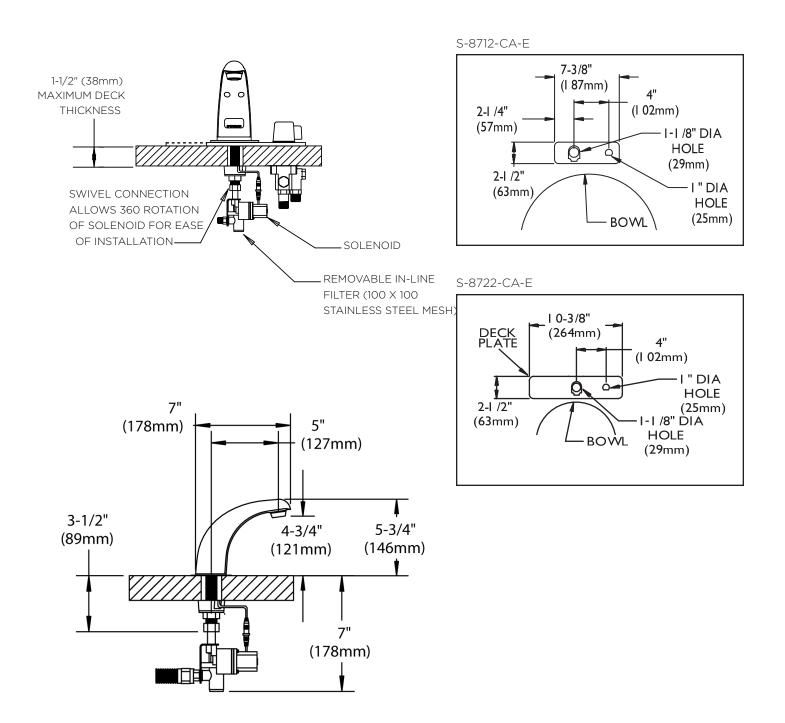






SPEAKMAN[®]

DIMENSIONS: NOTE: 1. All dimensions are in inches (millimeters) unless otherwise specified and are subject to change without notice. 2. Inlet is 3/8" compression with male threads. Position faucet as close to the edge of the sink as possible.



Architect/Engineer Approval Space:	

SPEAKMAN[®] S-8717-CA-E S-8718-CA-E S-8727-CA-E S-8728-CA-E

Sensorflo[®] Battery Powered Lavatory Faucet

MODELS:

- □ S-8717-CA-E: Low profile faucet with 4 in. deck plate.
- □ S-8718-CA-E: Low profile faucet with 4 in. deck plate, under
- counter mechanical mixer with built-in backflow check valves. □ S-8727-CA-E: Low profile faucet with 8 in. deck plate.
- □ S-8728-CA-E: Low profile faucet with 8 in. deck plate, under counter mechanical mixer with built-in backflow check valves.

FEATURES:

- Ceramic manual override valve activates the faucet for continuous operation in the event of battery drain or user preference.
- Solenoid with built-in filter.
- Includes hoses needed to make manual override connections.
- Two 3-volt DC lithium batteries with waterproof connectors housed above-counter in spout.
- Spout consists of all metal chassis and removable cover.
- Low battery warning light.
- Vandal resistant 60-second time out feature.
- Lead-free construction.
- Water conserving vandal-resistant flow control reduces flow to 0.5 gpm (1.89 L/min).
- NOTE: Stainless steel flexible supply hose(s), 3/8 in. compression, to supply stop(s) not included, see add-ons below.

COMPLIANCE:

- ASME A112.18.1/CSA B125.1 certified
- NSF 61 certified
- NSF 372 certified

FINISH:



ADD-ONS:

• 0.5 gpm Boca spray outlet &	
1.5 gpm laminar flow outlet kit	🗅 A-BOLF
 Two (2) stainless steel flexible supply 	
hoses to supply stops	🗅 A-HS
• One (1) stainless steel hose for tempered water	
systems (S-8717, S-8727 only)	🗅 A-HTS
 Tee with integral check valves 	A-TEE
 Under counter thermostatic mixing valve 	
(S-8717, S-8727 only)	🛛 A-TMV
 Vandal-resistant screws for removable 	
cover and custom wrench	🗅 A-VRS
 1.2 gpm laminar flow outlet 	A-ELF
• 1.2 gpm aerator	A-EA12

WARRANTY:

5 Year Limited

Architect/Engineer Approval Spa	ace:	







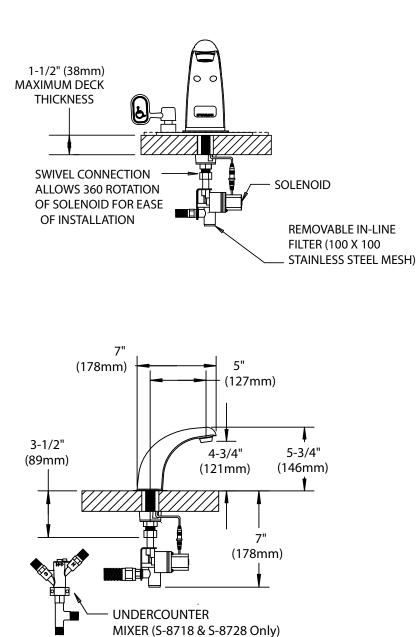
425

SPEAKMAN

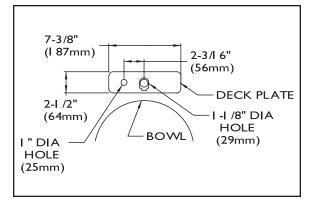
NEW CASTLE, DE 19720

SPEAKMAN®

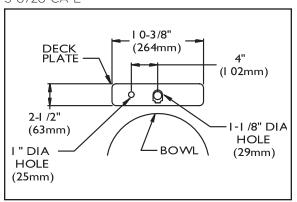
DIMENSIONS: NOTE: 1. All dimensions are in inches (millimeters) unless otherwise specified and are subject to change without notice. 2. Inlet is 3/8" compression with male threads. Position faucet as close to the edge of the sink as possible.



S-8717-CA-E S-8718-CA-E







SPEAKMAN° S-8729-CA-E

Sensorflo® Battery Powered Lavatory Faucet

FEATURES:

- Above counter hot/cold mixer with built-in check valves and temperature limit stop.
- Ceramic manual override valve activates the faucet for continuous operation in the event of battery drain or user preference.
- Solenoid with built-in filter.
- Includes hoses needed to make mixer and manual override connections.
- Includes 8 in. deck plate.
- Two 3-volt DC lithium batteries with waterproof connectors housed above counter in spout.
- Spout consists of all metal chassis and removable cover.
- Low battery warning light.
- Vandal resistant 60-second time out feature.
- Lead-free construction.
- Water conserving vandal-resistant flow control reduces flow to 0.5 gpm (1.89 L/min).
- NOTE: Stainless steel flexible supply hoses, 3/8 in. compression, to supply stops not included, see add-ons below.

COMPLIANCE:

- ASME A112.18.1/CSA B125.1 certified
- NSF 61 certified
- NSF 372 certified

FINISH:



ADD-ONS:

• 0.5 gpm Boca spray outlet &	
1.5 gpm laminar flow outlet kit	🗅 A-BOLF
• Two (2) stainless steel flexible supply	
hoses to supply stops	🗅 A-HS
 Tee with integral check valves 	A-TEE
• Under counter thermostatic mixing valve	D A-TMV
 Vandal-resistant screws for removable 	
cover and custom wrench	🗅 A-VRS
 1.2 gpm laminar flow outlet 	A-ELF
• 1.2 gpm aerator	□ A-EA12

WARRANTY:

• 5 Year Limited

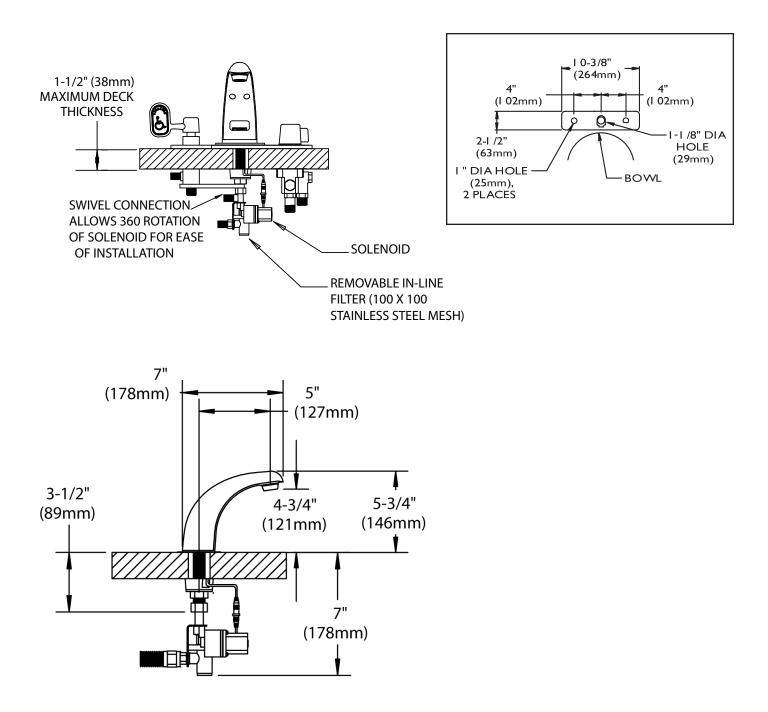




Architect/Engineer	Approval	Space:
--------------------	----------	--------

SPEAKMAN®

DIMENSIONS: NOTE: 1. All dimensions are in inches (millimeters) unless otherwise specified and are subject to change without notice. 2. Inlet is 3/8" compression with male threads. Position faucet as close to the edge of the sink as possible.



Architect/Engineer	Approval	Space:
--------------------	----------	--------