۰۰۰

MODEL: 200521-COLOR SPECIFICATION SHEET UNDER COUNTER SINKS

Under counter ceramic vessel with overflow

Codes/Standards Applicable

Specified model meets or exceeds the following:

- ASME A112.19.2
- IAPMO/cUPC®
- CSA B45
- CMR 248

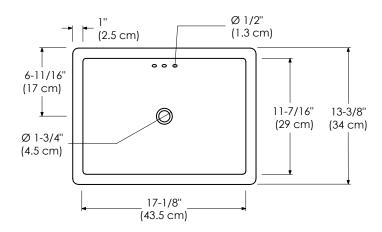
Available Colors:

WHITE WH

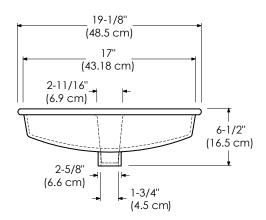
BISCUIT BI

Counter cutout opening: 16-5/16"(41.5cm) W x 10-15/16"(27.8cm) D

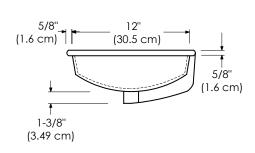
TOP VIEW



FRONT VIEW



SIDE VIEW



By IAPMO, ceramic lavatory warpage is defective only if warpage of flat slab out of horizontal plane exceeds 6.3 mm/m (0.25 in/ft) on all sizes OR warpage on back of lavatories that are attached to the wall exceeds 3 mm (0.13 in).