



15" undermount single-bowl bar sink **K-6589-U**

Features

- 15" (381 mm) minimum base cabinet width
- Single bowl
- 7" depth

Material

KOHLER® enameled cast iron

Installation

- Includes undermount installation kit for simplified installation
- Undermount

Recommended Products/Accessories

K-8801 Sink drain and strainer with tailpiece K-8799 Sink drain and strainer basket K-23726 Drain treatment K-23725 Cast iron cleaner

Optional Products/Accessories

K-11352 Disposal Flange with Stopper K-9000 P-Trap

Included Components

52047 Clamp Accessory Pack, 4 Ea.



ADA

Codes/Standards

ASME A112.19.1/CSA B45.2 ADA ICC/ANSI A117.1 IAPMO Certification

KOHLER® Enameled Cast Iron Kitchen and Bathroom Sink Lifetime Limited Warranty

See website for detailed warranty information.

Available Colors/Finishes

Color tiles intended for reference only.

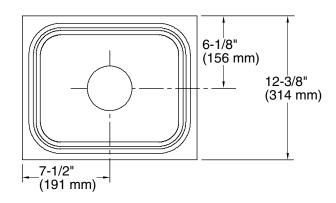
Color	Code	Description
	0	White
	FF	Sea Salt™
	96	Biscuit
	NY	Dune
	95	Ice™ Grey
	58	Thunder™ Grey
	7	Black Black™
	TRF	Truffle
	17	Teal
	42	Aspen Green
	34	Fresh Green





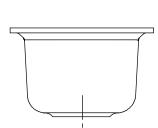


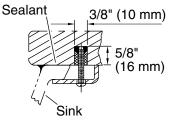
15" undermount single-bowl bar sink K-6589-U



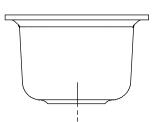
3/8" (10 mm)

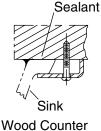
7-5/8" (194 mm)





Marble Slab Installation





Installation

Note: Waterproof the unprotected overhang area on the underside of a wood counter.

Technical Information

All product dimensions are nominal.

Bowl configuration: Single

Min. base cabinet 15" (381 mm)

width:

13"

(330 mm)

Bowl area: Length: 12" (305 mm)

-15" (381 mm)-

Width: 9-1/4" (235 mm)

1-1/2" OD

Bowl depth: 7" (178 mm)

3-7/8" (98 mm) Drain hole:

Template: 1086707-7, required, included

Notes

Install this product according to the installation instructions.

Supplied bowl clamp assemblies require 1" (25 mm) minimum countertop thickness. Installer must supply anchors for thinner countertops. For multiple bowl under-mount installations. a minimum distance of 3-3/8" (86 mm) is required between bowls. Countertop supplier to determine required support.

ADA compliant when installed to the specific

requirements of these regulations.

ADA permits a parallel approach to wet bars.

