

Kathryn® Under-Mount Bathroom Sink K-2297

Features

- Rectangular basin.
- Overflow drain.
- No faucet holes; requires wall- or counter-mount faucet.
- Coordinates with other products in the Kathryn collection.

Material

Vitreous china.

Installation

Under-mount

Included Components

Additional Components: 1193643 Basin clamps



ADA CSA B651

Codes/Standards

ASME A112.19.2/CSA B45.1 All applicable US Federal and State material regulations ADA ICC/ANSI A117.1 CSA B651

KOHLER® One-Year Limited Warranty

See website for detailed warranty information.

Available Colors/Finishes

Color tiles intended for reference only.

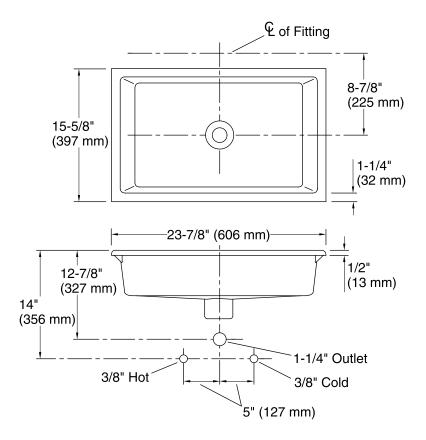
Color	Code	Description
	0	White
	96	Biscuit
	47	Almond
	NY	Dune
	95	Ice™ Grey
166	G9	Sandbar
	33	Mexican Sand™
	K4	Cashmere
	58	Thunder™ Grey
1	7	Black Black™

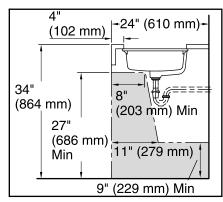




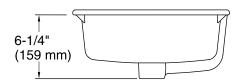
Kathryn®

Under-Mount Bathroom Sink K-2297





Recommended ADA Installation



Technical Information

All product dimensions are nominal.

Bowl configuration: Single

Installation: Under-mount

Bowl area (Only): Length: 21-3/8" (543 mm)

Width: 13-1/8" (333 mm) Bowl depth: 4-7/8" (123 mm)

With overflow: Yes

Water depth: 3-5/16" (84 mm)

Drain hole: 1-3/4" (44 mm)

Template: 1241343-7, not required, included

Notes

Install this product according to the installation instructions.

NOTICE: Countertop manufacturer or cutter must use the current product template available at www.kohler.com, or by calling 1-800-4KOHLER. Kohler Co. is not responsible for cutout errors when the incorrect cutout template is used. Select a faucet with a minimum spout reach of 4-5/8" (117 mm). Refer to the faucet rough-in dimensions to ensure the spout will reach over the bathroom sink rim into the basin.

ADA, CSA B651 compliant when installed to the specific requirements of these regulations.

