

PINSTRIPE_{TM}

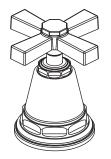
Features

- Metal construction
- Bath- or deck-mount
- Available with cross or lever handles

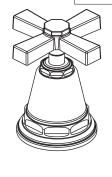
Codes/Standards Applicable

Specified model meets or exceeds the following:

- ASME A112.18.1/CSA B125.1
- ADA
- ICC/ANSI A117.1







Colors/Finishes

- CP: Polished Chrome
- Other: Refer to Price Book for additional colors/finishes

Specified Model

Model	Description		ADA		ADA		ADA	5	ADA
K-T13141-3A	Valve trim with plain cross handles without spout	□СР	□ Other						
K-T13141-3B	Valve trim with grooved cross handles without spout			□ CP	□ Other				
K-T13141-4A	Valve trim with plain lever handles without spout					□ CP	□ Other		
K-T13141-4B	Valve trim with grooved lever handles, without spout							□ CP	□ Other ——

Product Specification

Two-handle deck- or bath-mount high-flow valve trim shall be of metal construction. Valve trim shall include faucet handles. Valve trim shall be Kohler Model K-T13141-____ and valve system shall be Kohler Model K-___-K___-NA.

PINSTRIPE_{TM}

Required Accessory					
K-300-K	1/2" High-flow valve system				
K-300-KR	1/2" High-flow valve system, rigid connections				
K-301-K	3/4" High-flow valve system				
K-302-K	1/2" Wall-mount valve system				

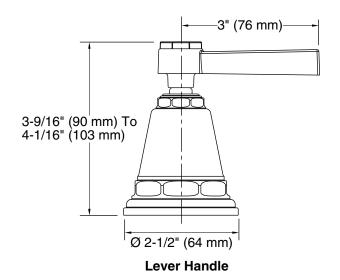
Technical Information

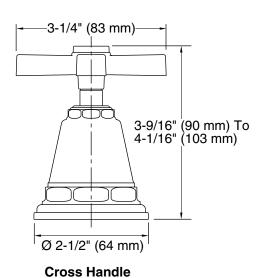
Mexico faucets and fittings have an M after the first sequence of numbers (such as K-12345 M).				
Applicable faucet trim:				
Valve trim with plain cross handles	K-T13141-3A			
Valve trim with grooved cross handles	K-T13141-3B			
Valve trim with plain lever handles	K-T13141-4A			
Valve trim with grooved lever handles	K-T13141-4B			

Applicable valve*:				
1/2" valve system	K-300-K			
1/2" valve system with rigid connections	K-300-KR			
3/4" valve system	K-301-K			
1/2" wall-mount ceramic disc valve system	K-302-K			
* Required for operation (not shown).				
Handles are ADA compliant		ADA		

Installation Notes

Install this product according to the installation guide.





Product Diagram

