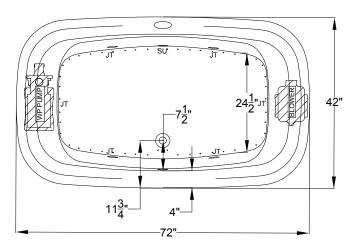
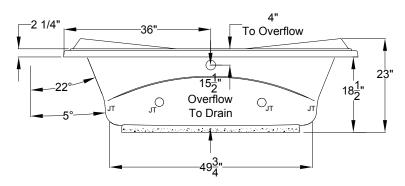
Designer Collection Specifications MI635 Air-Whirlpool





Standard

Premier

Signature

Patents recieved or pending

See Diagram
58 Gal.
84 Gal.
55.7 lbs.
217 lbs.
48.0 ft. ³

Т

501.771.4477 • Fax: 501.771.2333

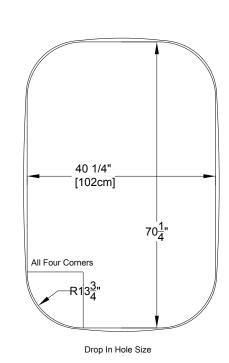
Customer Service: 800.255.5766 www.jasoninternational.com

FRA 8328 MacArthur Dr. • North Little Rock, AR 72118

The pump and blower extend Note: approximately 1" past the end radius of the bath. This requires angling the bath into the drop-in hole.

Construction: Fiberglass reinforced acrylic bath with Level Form[™] full-support base.

We provide products listed with Intertek ETL SEMKO (Edison Testing Laboratories) U.S. and Canadian and with International Association of Plumbing and Mechanical Officials (IAPMO). Consult factory with your listing requirements.



Note: Dimensional Tolerances: +1/4"

+	JASON Jue Jane Jane Jane Jane Jane Jane Jane Jan	

JASON.

JASON.

A 120V system that includes a quiet 1-1/2 HP, 1-speed combination whirlpool pump/heater; a 1HP, variable speed air blower with integral air heater; (2) Chromatherapy Mood Lights; Automatic Ozone System; automatic purge cycle; an electronic control; and a 20-minute timer. Control keypad operates the pump, blower and blower speed for continuous, pulse or wave massage modes. The keypad also operates the LED Chromatherapy mood lights. A 120V system that includes a quiet 1-1/2 HP, 1-speed

A 120V system that includes a quiet 1-1/2 HP, 1-speed whirlpool

pump; a 1HP, variable speed air blower with integral air heater:

automatic purge cycle; an electronic control that operates the pump, blower and blower speed for continuous, pulse or wave massage modes; and a 20-minute timer. The keypad also oper-

combination whirlpool pump/heater; a 1HP, variable speed air blower with integral air heater; (2) Chromatherapy mood lights; Automatic Ozone System; automatic purge cycle; a digital control with LCD display window; low water level and water temperature sensors to ensure proper operation; and

a 20-minute timer. Control keypad operates the pump, blower and blower speed for continuous, pulse or wave massage modes, LED Chromatherapy mood lights, optional jetted neck pillow and shows pump status, blower speed, water temperature and time remaining. Includes Bluetooth Sound Immersion.

ated the optional Jetted Neck Pillow.