

GENERAL

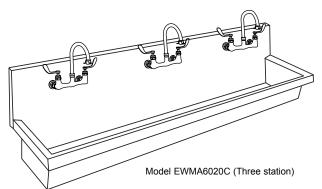
#14 gauge, type 304 (18-8), stainless steel multiple station wash sink. 1-1/2" (38mm) wide inward sloping top channel rims, with 2" (51mm) flat apron. Full length 10" (254mm) high backsplash. Rim corners are square, slanted front. Exposed surfaces are hand blended to a uniform lustrous satin finish. Furnished with wall hangers and stainless steel support brackets.

(CHECK MODEL SPECIFIED)

- □ EWMA6020C
- EWMA7220C

FURNISHED COMPLETE WITH:

- SUPPLY: **LK940GN05T4H**. (Three) chrome plated mixing faucet with 4" (102mm) wrist blade handles, swing 5" (127mm) high gooseneck spout, vandal-resistant, anti-hose aerator.
- DRAIN: LK18B. Stainless steel perforated strainer grid. 1-1/2" (38mm) O.D. x 4" (102mm) stainless steel tailpiece.



FOLLOWING MODELS DO NOT INCLUDE SUPPLY AND DRAIN:

TOP

- □ EWMA6020
- □ EWMA7220

E

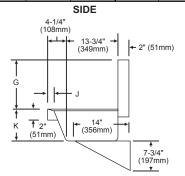
SPECIFY FAUCET DRILLINGS AND LOCATION. (See other side for standard faucet hole drilling configurations.)

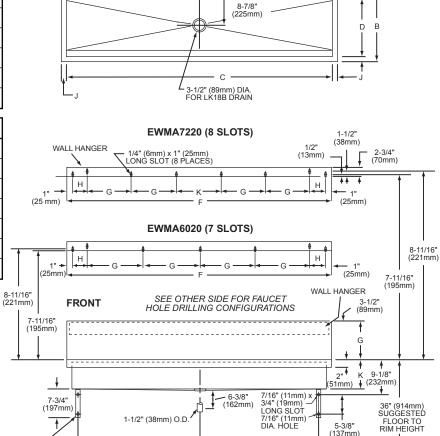
> 2" (51mm)

DIMENSIONS

Model Number EWMA6020								
DIMS.	in.	mm	DIMS.	in.	mm			
Α	60	1524	G	10	254			
В	20	508	н	4	102			
С	57	1448	I	271/2	699			
D	16 ¹ /2	419	J	11/2	38			
Е	30	762	к	8	203			
F	50	1270						

Model Number EWMA7220									
DIMS.	in.	mm	DIMS.	in.	mm				
Α	72	1829	G	10	254				
В	20	508	Н	4	102				
С	69	1753	I	331/2	851				
D	16 ¹ /2	419	J	11/2	38				
Е	36	914	к	8	203				
F	58	1473							



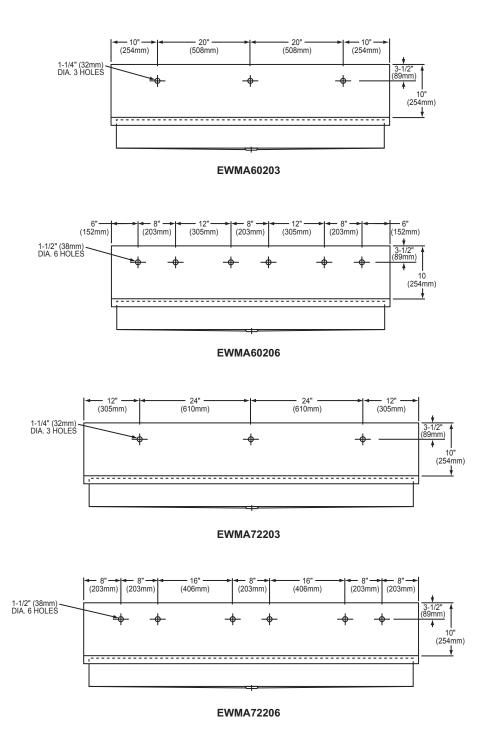


In keeping with our policy of continuing product improvement, Elkay reserves the right to change product specifications without notice.

STAINLESS STEEL BRACKETS



HOLE DRILLING CONFIGURATIONS



elkayusa.com