68" NISHI RESIN FREESTANDING TUB

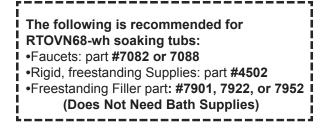
Cat. No.



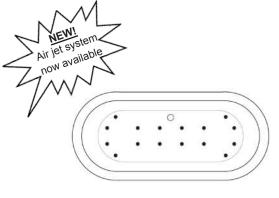


L:	68"
W:	29-1⁄2"
H:	24-½"

Water depth: 18-5/8" to top of tub Water depth: 16-1/4" to overflow



79
393 lbs.
293 lbs.
953 lbs.



(Air jet configuration if system is added, more info on page 2.)

Dimensions of fixture are nominal and specifications subject to change without notice.

RTOVN68

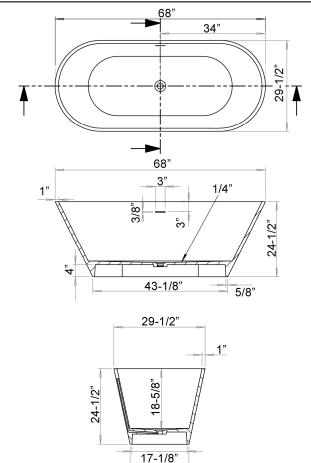
Features:

- ▶ Poly-resin blend is the same color throughout
- Available in Matte or Gloss finish
- ► Rim is 1" thick
- ► No faucet holes
- ► Built-in overflow slot
- Includes white pop-up drain
- Includes built-in adjusters
- Tub is thoroughly inspected before shipment
- ► IAPMO Certified
- ► **New:** Air jet system now available, more info on page 2



WHGL Gloss White





18-5/8"

P 847•244•1234 www.barclayproducts.com

BATHTUB AIR JET KIT

Cat. No. AIR KIT 1, AIR KIT 2





- _____
- B BLOWER The heart of the massage system.
- C MANIFOLD Double back flow security prevention device.
- D FLEXIBLE PVC HOSING IAPMO certified.
- E MAIN AIR INTAKE HOSE High temperature and pressure resistant.

Air Kit is installed in tub before shipment

Features:

- ► 750 Watt blower motor operates system
- ► 300 Watt air heater warms air
- ► System powered by 120V
- ▶ 16 brass air jets placed in bottom of tub
- ► Each air jet has 24 holes
- Air jet caps available in white (AIR KIT 1) or black (AIR KIT 2)
- Includes 1¼" x 3' main air hose plus 1¼" x 9' extension hose
- ► Automatic system purge after each use
- ► Automatic safety timer turns off system after 20 minutes
- Includes water tight remote control
- Compatible with most acrylic, copper and resin tubs with no feet
- ► Not available with cast iron tubs or tubs with feet

INSIDE TUB VIEW - WILL VARY BY TUB DESIGN

