60 x 30 x 76 inches



# AQUATIC ADVANTAGE

- National distribution
- 6 manufacturing facilities
- Private fleet
- Centralized customer service
- Field support

#### **COLOR OPTIONS**

Stock	Upgraded	Premium
White	Almond Linen/Biscuit Bone	Black Mexican Sand Sand Bar Sterling Silver

## **FEATURES**

- Tub-shower
- Smooth wall finish
- Ergonomic backrest
- Full-wall reinforcement
- Slip-resistant textured bottom
- Left or right hand drain location
- AcrylX<sup>TM</sup> applied acrylic surface
- Lifetime limited warranty

# **OPTIONS**

- Designer drain, waste & overflow
- AFR version available with a 17" or 18" skirt
- Shower door series LO516





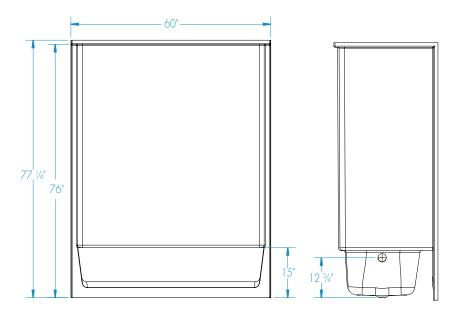


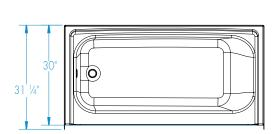


# 6030SM

60 x 30 x 76 inches







FEATURES lbs Dimensional Tolerance ± %". Dimensions needed for site preparation should be measured from the unit. Aquatic assumes no responsibility for preparatory work.

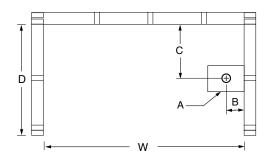
Model #	Material	Wall Finish	Jets	Motor	Controls	Drain	Net Wt.	Pkg. Wt.
Tub-Shower #6030SM	AcrylX <sup>TM</sup>	Smooth	-	_	=	LH or RH	195	200

### **DIMENSIONS**

Specifications	inches
Width: Overall / Net	60
Depth: Overall / Net	31 1/4 / 30
Height: Overall / Net	77 1/4 / 76
Enclosure Opening	56
Skirt Height	15
Drain Rough-In (from Back Wall)	14 1/2
Drain Rough-In (from Side Wall)	1 1/2
Drain: Diameter / Clearance	2 / 3/4

## FRAMING DIMENSIONS inches

Туре	<b>D</b> Depth	<b>W</b> Width	<b>H</b> Height	Α	В	С
Alcove	31 1/4	60 1/8	-	Box Out	1 1/2	14 1/2



## SUMP DATA

Top of Drain to Bottom of Overflow	Capacity	Min. Operating	WIDTH @	centerline	DEPTH @ centerline	
	to Overtlow gal	Capacity — gal	Тор	Bottom	Тор	Bottom
12 3⁄4	50	-	53 <b>%</b> 16	45	21 3⁄4	19 11/16